

# CX4

## Marine and Land Based VHF Antenna

CX4 is an omnidirectional dipole antenna. The CX4 is manufactured in premium quality materials in order to prevent galvanic corrosion. Radiating elements are made of brass.

CX4 has been sold worldwide for more than four decades. The antenna is subject for improvement at all times. The antenna has the same rugged design as all other AC Antennas products thus it withstands harsh environmental conditions, both on sea and land.

| <b>Electrical specifications</b> |             |
|----------------------------------|-------------|
| Frequency range (MHz)            | 146.0-162.5 |
| Nominal impedance (ohm)          | 50          |
| VHF power rating (Watt).         | 150         |
| Gain (dBd/Marine dB)             | 0/3         |
| VSWR                             | < 1.5:1     |
| Polarization                     | Vertical    |
| Connector                        | UHF-female  |
| DC-shorted                       | Yes         |

| Mechanical specifications            |                            |
|--------------------------------------|----------------------------|
| Length (m/ft)                        | 1.26/4.13                  |
| Weight (kg/lbs)(excl. & incl. mount) | 0.5/1.1 & 0.6/1.3          |
| Wind rating, max (m/s / mph)         | 55/123                     |
| Material                             | Fibreglass                 |
| Colour                               | White polyurethane lacquer |
| Temperature range (°C/°F)            | -55 to +70 / -67 to +158   |
| Ingress Protection                   | IP66                       |




#### Mounting

N240F with 1 1/4" thread included.

Can be used with all standard AC Antennas mounting equipment.

AC Antennas A/S · Fabriksparken 40 · DK-2600 Glostrup · Denmark · Tel: +45 4581 0413 acantennas@acantennas.com · www.acantennas.com



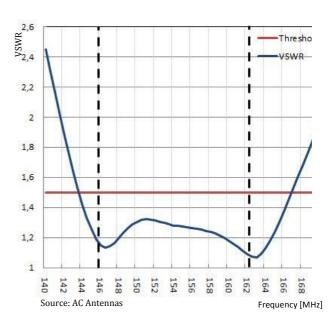


AC Antennas A/S · Fabriksparken 40 · DK-2600 Glostrup · Denmark · Tel: +45 4581 0413 acantennas@acantennas.com · www.acantennas.com



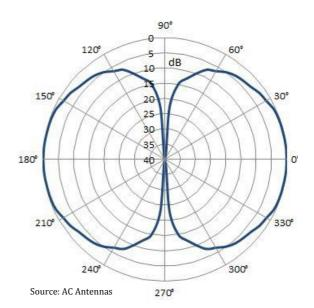
#### **VSWR**

Voltage standing wave ratio is a measure of the energy lost in the coax cable/antenna connection. The figure to the right shows VSWR measurement based on the average of a significant numbers of antennas. All antennas delivered by AC Antennas are tested and a VSWR less than 1.5 is guaranteed in the specified frequency range.



### **Vertical radiation pattern**

Vertical radiation pattern for the omnidirectional antenna at the center frequency. The figure shows that the antenna has 0 dB gain near the horizontal plane.



AC Antennas A/S · Fabriksparken 40 · DK-2600 Glostrup · Denmark · Tel: +45 4581 0413 acantennas@acantennas.com · www.acantennas.com